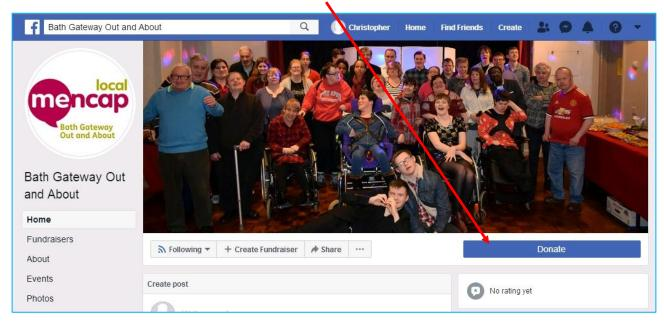


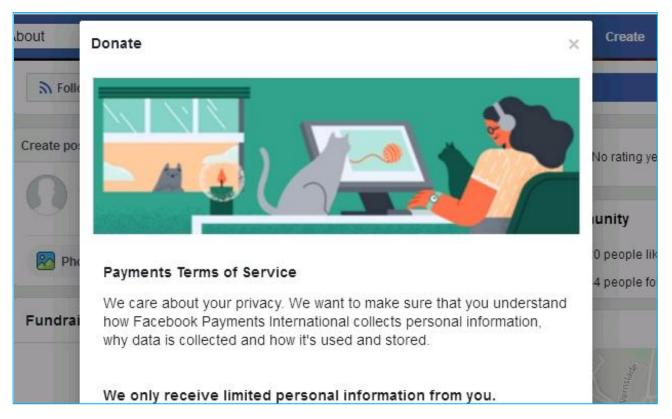
Page 1 of 6

Donate to Bath Gateway Out & About on Facebook

Go to our <u>Facebook page</u> and click on the "**Donate**" button just below our cover photo:



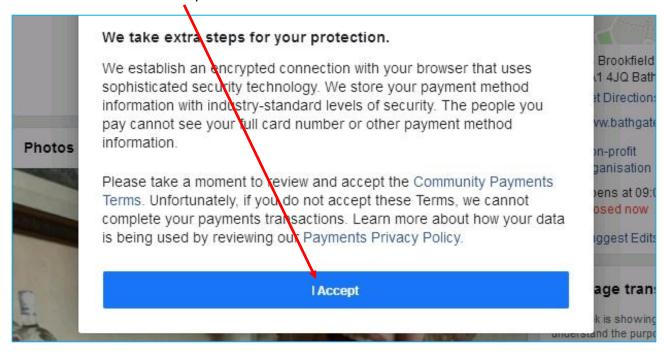
If this is the first time you have donated on Facebook, you may see a "Payment Terms of Service" window come up like the following:



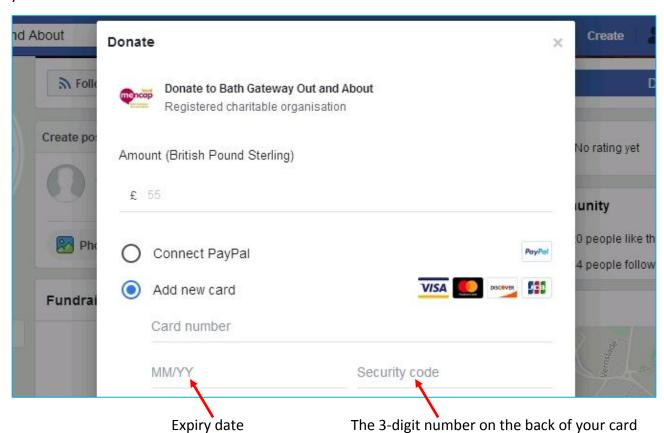


Page 2 of 6

Scroll down and click "I Accept".



You'll then be presented with a screen that asks you to enter the amount you want to donate and your bank card details:



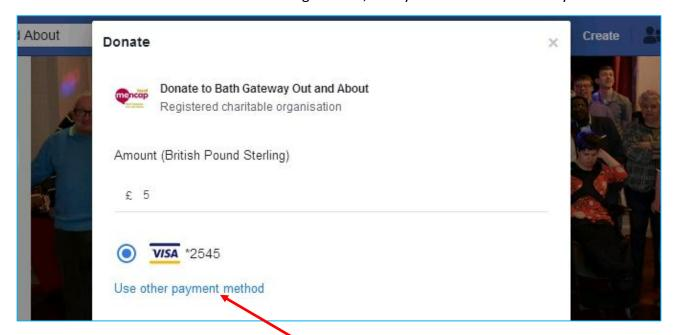
Bath Gateway Out & About Club, 44 Brookfield Park, Weston, Bath, BA1 4JQ

■ 0799 9403 721 ⊠ bathoutandabout@gmail.com <u>www.bathgatewayoutandabout.co.uk</u> Please help by donating to us at <u>Local Giving</u> or <u>Virgin Money Giving</u> or shop on <u>Amazon Smile</u>



Page 3 of 6

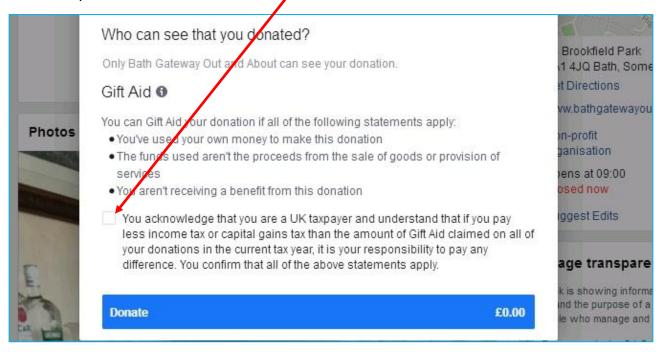
If you have already made donations on Facebook in the past, your bank card details will have been saved and the last screen will look something like this, with your current card already selected:



If you need to enter new bank card details, click "Use other payment method".

Gift Aid

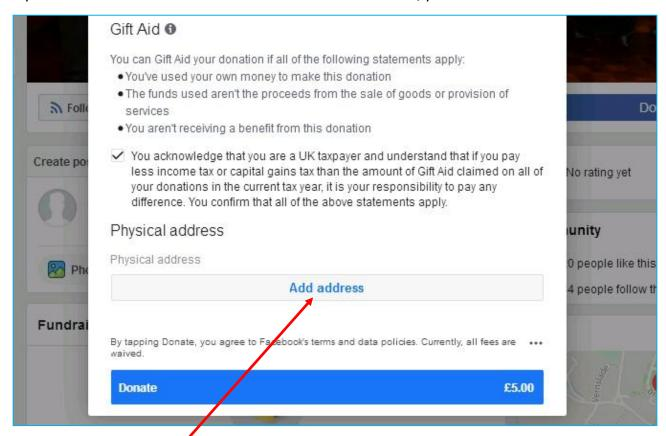
By adding Gift Aid to your donation, you allow Bath Gateway Out & About to claim a further 25% extra on your contribution. Please click the box near the bottom of the Donate screen if you want to Gift Aid your donation:



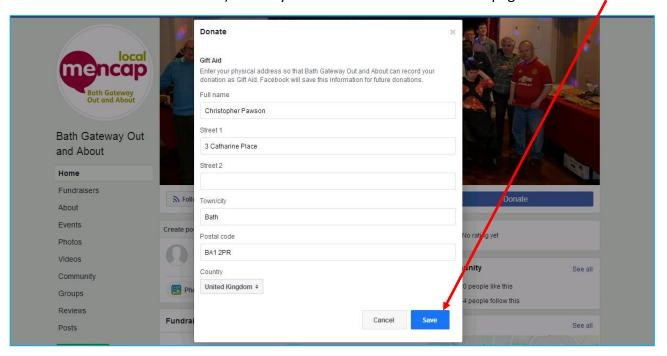


Page 4 of 6

If you haven't made a Gift Aided donation on Facebook before, you will see this screen:



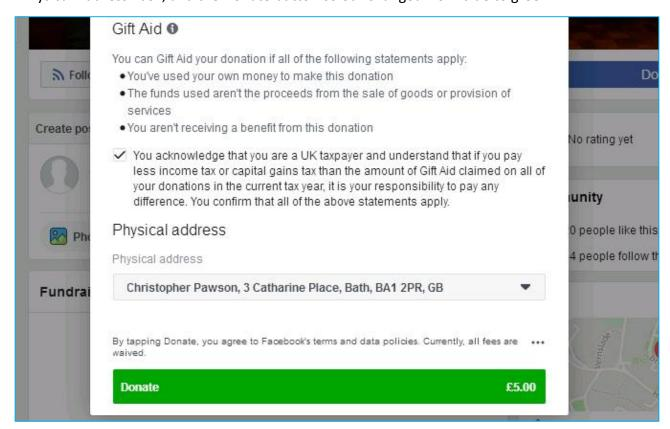
Please click on "Add address" to enter your home address (this is necessary for the charity to be able to claim the Gift Aid amount). Enter your address details on the next page and click "Save":



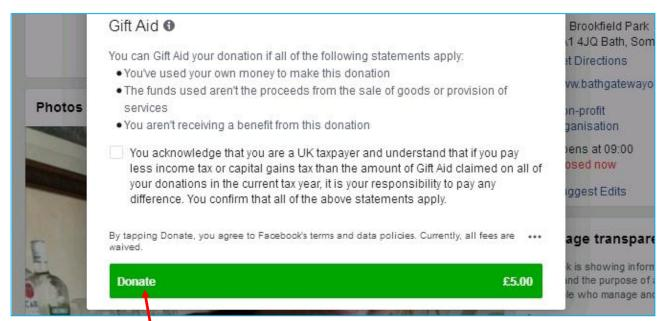


Page 5 of 6

You should be returned to the previous page with your address you just entered shown in the "Physical Address" box, and the Donate button colour changed from blue to green:



Or instead, if you did **not** choose to Gift Aid your donation, it should look more like this:

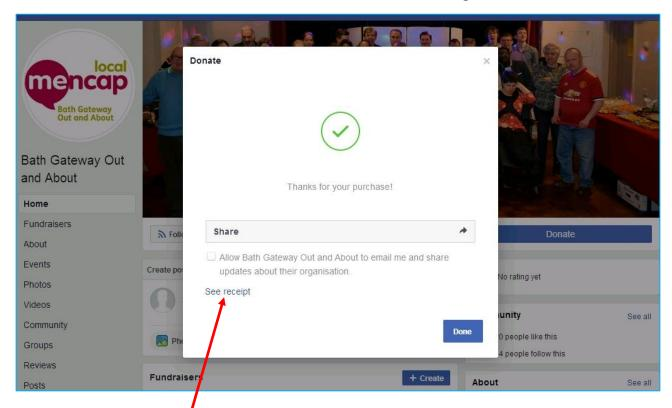


Click the "Donate" button to make your donation to Bath Gateway Out & About.



Page 6 of 6

That's it! You should now see a confirmation screen like the following:



Finally, you can click "See receipt" to view and print a receipt for your donation:

